

**Product features** 

#### High-capacity boiling kettle gas indirect 200 l with automatic water charge

Model SAP Code 00019456



- Device type: Gas unit
- Device heating type: Indirect
- Ignition: Electric
- Steam pressure regulation: Automatic the pressure switch regulates the performance of the device
- Filling: Mechanical cock
- Jacket filling: Automatic
- Drain valve diameter: 2"
- Basin volume [l]: 200
- Usable volume [l]: 183

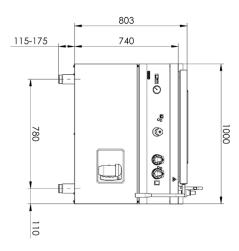
SAP Code	00019456	Power gas [kW]	24.000
Net Width [mm]	1000	Type of gas	Natural gas, propane butane
Net Depth [mm]	928	Basin volume [l]	200
Net Height [mm]	900	Usable volume [l]	183
Net Weight [kg]	193.00	Device heating type	Indirect
Power electric [kW]	0.023	SI SI	Automatic - the pres- sure switch regulates
Loading	230 V / 1N - 50 Hz		the performance of the device



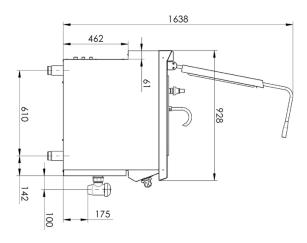
Technical drawing

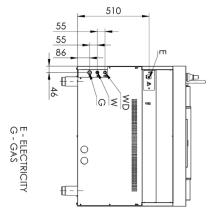
#### High-capacity boiling kettle gas indirect 200 l with automatic water charge

Model SAP Code 00019456



E - přívod napětí 400V WD - přívod vody do duplikátrou W - přívod vody







**Product benefits** 

#### High-capacity boiling kettle gas indirect 200 l with automatic water charge

 Model
 SAP Code
 00019456

#### Top cover in front panel design

thanks to the design, the lines of the front panel and the lid are unified, the designed design allows easy maintenance by the user

- thanks to the design, the condensate is drawn to the back of the lid, eliminating the risk of scalding the operator with hot condensate; the user saves time and energy when maintaining the product
- Ergonomic extended handle

even people of smaller stature can comfortably lift the lid to the fully open state

- the operator will not be scalded by steam when the lid is raised to the fully open position.
- Sloped bottom for the sink

the entire volume of the container will flow out without the need to carry the food to the sink

- no residual puddles on the bottom of the cooking vessel; eliminates losses when food is poured out of the cooking vessel
- **Reinforced bottom without deformations**

thanks to the reinforcements in the intermediate shell, the service life of the duplicator is extended, there is no deformation due to heat and expansion of the material

- several times longer life of the cooking vessel, where the reinforcements prevent tearing or deformation; the user does not have to replace the product with a new one after years of use, thus saving costs
- Spill-resistant design controls

ergonomically comfortable, preventing water from entering the device

- due to the sufficient coverage of the controls, water does not leak into the device, thus prolonging the life of the control or eliminating the potential risk of leakage into the functional components of the device
- Lines in the container

the operator knows at a glance how much food is inside the cooking vessel

 time-saving for the product operator when filling water or measuring the total quantity of food to be prepared

#### Duplicator automatic venting

thanks to the integrated pressure switch, the pressure in the intermediate casing is automatically regulated

- the user can concentrate on food preparation or ingredients as he does not have to monitor the pressure in the intermediate vessel.
- Automatic duplicator allowance

due to automatic filling/offering, the operator does not have to stand for the device to fill and check the boiler filling

- the user of the appliance can concentrate on the preparation work instead of watching the water level in the intermediate vessel. thanks to automatic draining, the risk of damage to the intermediate pan and heating elements due to missing liquid is eliminated.
- Rotatable filling arm

convenient filling of the duplicator container, the hanger is used for maintenance and cleaning of the cooking container

- convenient filling and cleaning of the cooking vessel, but the hanger does not interfere with the cooking vessel, thanks to its position on the top plate
- Integrated waste overflow

condensed water drains directly from the top plate

- elimination of the risk of the operator slipping on the wet floor; excess liquids are drained directly into the central waste and not in front of or under the equipment
- Pressed top plate

easier operation and cleanability, water does not flow over the edge on controls and service the top plate retains its stiffness without deformation over time due to use

 operator safety when using the product, hygiene and strength of the equipment



### Technical parameters

High-capacity boiling kettle gas	indirect 200 l with a	utomatic water charge
Model	SAP Code	00019456
<b>1. SAP Code:</b> 00019456		<b>15. Power gas [kW]:</b> 24.000
2. Article group: Kettles		16. Ignition: Electric
3. Net Width [mm]: 1000		17. Type of gas: Natural gas, propane butane
<b>4. Net Depth [mm]:</b> 928		<b>18. Protection of controls:</b> IPX4
5. Net Height [mm]: 900		19. Device color: Stainless steel
6. Net Weight [kg]: 193.00		<b>20. Material:</b> AISI 304 top plate and cladding
7. Gross Width [mm]: 1035		21. Indicators: operation and warm-up
8. Gross depth [mm]: 1030		<b>22. Drain valve diameter:</b> 2"
9. Gross Height [mm]: 1085		<b>23. Worktop type:</b> Molded - comfortable cleaning maintenance
<b>10. Gross Weight [kg]:</b> 201.00		24. Worktop material:  AISI 304
<b>11. Device type:</b> Gas unit		25. Worktop Thickness [mm]: 2.50
12. Construction type of device: Stationary		<b>26. Surface finish:</b> polished stainless steel
13. Power electric [kW]: 0.023		27. Device heating type: Indirect
14. Loading:		28. Basin volume [l]:

230 V / 1N - 50 Hz

200



### Technical parameters

High-capacity boiling kettle gas indirect 200 l with automatic water charge				
Model	SAP Code	00019456		
<b>29. Device capacity [l]:</b> 200.00		<b>39. Type of pan:</b> Fixed		
30. Maximum device temperature [°C]:		<b>40. Usable volume [l]:</b> 183		
31. Number of power control stages:		<b>41. Filling:</b> Mechanical cock		
<b>32. Service accessibility:</b> Trough the frontal panel		<b>42. Jacket filling:</b> Automatic		
33. Safety element: manometer monitoring the level in the duplicator thermostat against overheating in the switchboard		<b>43. Basin shape:</b> Practically shaped bathtub spout to minimize spillage		
<b>34. Safety thermocouple:</b> Yes		<b>44. Steam pressure regulation:</b> Automatic - the pressure switch regulates the performance of the device		
<b>35. Safety thermostat:</b> Yes		<b>45. Type of drain valve:</b> conical		
<b>36. Adjustable feet:</b> Yes		<b>46. Overflow:</b> Yes		
37. Bottom thickness: 2.50		<b>47. Manometer:</b> Yes		
38. Bottom material:		48. Water filling type:		

Cold

AISI 316