Product features


**Boiling kettle gas indirect autoclave 100 l** 

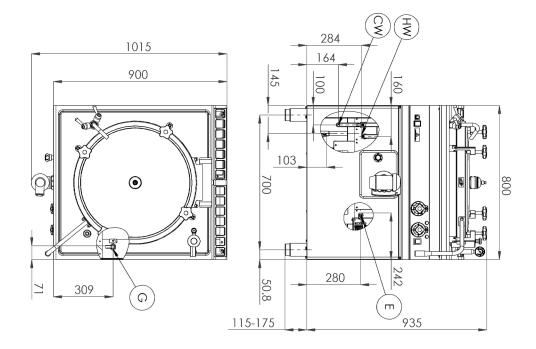


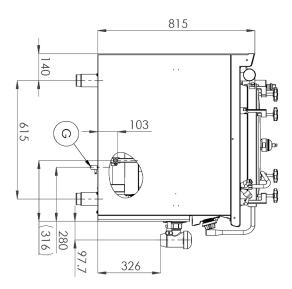
Boiling kettle gas indirect autoclave 100 l				
Model	SAP Code	00006242		
		<ul> <li>Device type: Gas unit</li> <li>Device heating type: Indirect</li> <li>Ignition: Electric</li> <li>Steam pressure regulation: Autom regulates the performance of the</li> <li>Filling: Semi-automatic</li> <li>Jacket filling: Semi-automatic</li> <li>Drain: Yes</li> <li>Drain valve diameter: 2"</li> <li>Basin dimensions [mm x mm x mi</li> <li>Basin volume [l]: 100</li> </ul>	device n]: 600 x 420	
SAP Code	00006242	Type of gas	Propane bu- tane, natural gas	
Net Width [mm]	800	Basin volume [l]	100	
Net Height [mm]	1045	Basin dimensions [mm x mm x mm]	600 x 420	
Net Weight [kg]	135.00	Device heating type	Indirect	
Loading Power gas [kW]	230 V / 1N - 50 Hz 22.500	Steam pressure regulation	Automatic - the pres- sure switch regulates the performance of the device	

Technical drawing









**Product benefits** 





Technical parameters



Boiling kettle gas indirect autoclave 100 l				
Model	SAP Code	00006242		
<b>1. SAP Code:</b> 00006242		<b>15. Protection of controls:</b> IPX4		
<b>2. Net Width [mm]:</b> 800		<b>16. Device color:</b> Stainless steel		
<b>3. Net Height [mm]:</b> 1045		<b>17. Material:</b> AISI 304		
<b>4. Net Weight [kg]:</b> 135.00		<b>18. Indicators:</b> operation and warm-up		
<b>5. Gross Width [mm]:</b> 970		<b>19. Drain valve diameter:</b> 2"		
<b>6. Gross depth [mm]:</b> 840		<b>20. Worktop type:</b> Molded - comfortable cleaning maintenance		
<b>7. Gross Height [mm]:</b> 1170		<b>21. Device heating type:</b> Indirect		
8. Gross Weight [kg]: 140.00		<b>22. Basin volume [l]:</b> 100		
<b>9. Device type:</b> Gas unit		<b>23. Basin dimensions [mm x mm x mm]:</b> 600 x 420		
<b>10. Construction type of device:</b> Stationary		<b>24. Safety thermocouple:</b> Yes		
<b>11. Loading:</b> 230 V / 1N - 50 Hz		<b>25. Adjustable feet:</b> Yes		
<b>12. Power gas [kW]:</b> 22.500		<b>26. Bottom material:</b> AISI 316		
<b>13. Ignition:</b> Electric		<b>27. Filling:</b> Semi-automatic		
<b>14. Type of gas:</b> Propane butane, natural gas		<b>28. Jacket filling:</b> Semi-automatic		

Technical parameters



Boiling kettle gas indirect autoclave 100 l			
Model SAP Code	00006242		
<b>29. Steam pressure regulation:</b> Automatic - the pressure switch regulates the performance of the device	<b>32. Manometer:</b> Yes		
<b>30. Type of drain valve:</b> conical	<b>33. Water filling type:</b> Cold		
<b>31. Overflow:</b> Yes	<b>34. Drain:</b> Yes		