



Undercounter dishwasher double skin softener 40x40 - 230 V

Model

SAP Code

00011290



- Display type: LCD multifunction display
- Number of programs: 9
- Number of skin: 2
- Door clear height [mm]: 320
- Rack size [mm]: 400 x 400
- Water consumption of the washing cycle: 1,2
- Washing cycle time [s]: 90-120-150
- Detergent and rinse pump system: ProDose accurate dosing with a peristaltic pump
- Wash pump type: two-way DuoFlow
- Self-cleaning cycle: Yes
- Drain filter: ProGressive + Evolution3 triple filtration captures particles up to 0.8 mm in size, electronically controlled partial discharge before the rinsing phase ensures 0% loss of clean water into the waste

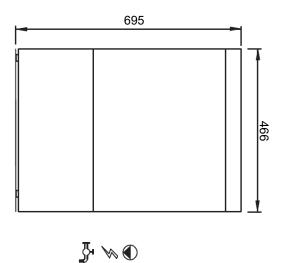
SAP Code	00011290	Boiler power [kW]	2.600
Net Width [mm]	556	Basin volume [l]	8
Net Depth [mm]	466	Tank power [kW]	0.600
Net Height [mm]	695	Water consumption of the washing cycle	1,2
Net Weight [kg]	50.00	Washing cycle time [s]	90-120-150
Power electric [kW]	3.500	Door clear height [mm]	320
Loading	230 V / 1N - 50 Hz	Rack size [mm]	400 x 400
Boiler capacity [l]	2.60		

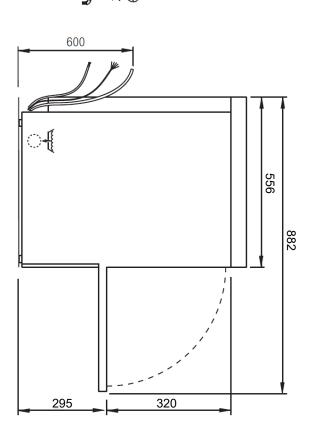


Technical drawing

Undercounter dishwasher double skin softener 40x40 - 230 V

Model SAP Code 00011290









Undercounter dishwasher double skin softener 40x40 - 230 V

Model SAP Code 00011290

Stainless steel outer shell construction

round construction with stainless steel, rounded edges, Deep-drawn bathtub

- easy cleaning, high hygiene standard, long service life
- Washing arms with a component, common for washing and rinsing

upper and lower composite swivel arms common for washing and rinsing with clickclack system for easy removal

- easy and safe handling during cleaning
- increased user comfort
- 2 LED Display
 proScreen 4 local display + 2 LED strips

proscreen 4 local display + 2 LED strips

- easy control of the dishwasher operation
- continuous information on the status of the wash cycle
- diagnostics in the event of a fault
- Double pump

unique two-way DuoFlow pump

- distributes the water pressure evenly between the upper and lower arms; no noise; allows the use of a weaker pump
- Molded basket supports

guide rails for the baskets molded from the body of the dishwasher

- high hygiene standard
- longer service life
- Detergent dispensers

two detergent and rinse aid dispensers

 precise chemical dosing by ProDose - precise dosing system for detergent and rinse aid by peristaltic pump setting of values via control panel Double filter system

the chamber filter and the waste filter together with the ArchiMedes system provide a discharge system with increased water purification efficiency

- higher washing efficiency; longer life of the washing bath
- Energy saving
 energy saving energy saving system due to lowering the temperature of the boiler
 - cost saving
 - **Protection of fragile dishes**

softstart system for gradual start of washing programs to protect fragile dishes

- protects stemmed glasses and other fragile utensils

Double shell construction

stainless steel construction with insulated double jacket

- quiet operation
- energy saving
- Fast heating

performance management allows the current running of the boiler and basins body

- quick first warm-up of the dishwasher
- smooth operation

tel.: +420 381 582 284 e-mail: rmgastro@rmgastro.com web: www.rmgastro.com

2024-04-11

3



Technical parameters

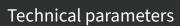
Undercounter dishwasher double skin softener 40x40 - 230 V					
Model SAP Code		00011290			
1. SAP Code: 00011290		15. Number of programs:			
2. Net Width [mm]: 556		16. Opening of device: Tilting down			
3. Net Depth [mm]: 466		17. Door clear height [mm]: 320			
4. Net Height [mm]: 695		18. Adjustable feet: Yes			
5. Net Weight [kg]: 50.00		19. Number of skin:			
6. Gross Width [mm]: 516		20. Self-cleaning cycle: Yes			
7. Gross depth [mm]: 606		21. Boiler capacity [l]: 2.60			
8. Gross Height [mm]: 745		22. Boiler power [kW]: 2.600			
9. Gross Weight [kg]: 53.00		23. Basin volume [l]:			
10. Device type: Electric unit		24. Tank power [kW]: 0.600			
11. Control type: Digital		25. Number of arms for both rinsing and washing:			
12. Material: Stainless steel		26. Arm connection: Hand loosen/tighten screw			
13. Power electric [kW]: 3.500		27. Washing arm type: Rotatable two-pronged			

14. Loading:

230 V / 1N - 50 Hz

28. Washing arm material:

Stainless steel





Undercounter	dishwasher	double skin	softener 4	0x40 - 230 V
Ulluci Coulitei	uisiiwasiici	UUUDIE SKIII	JUILEILEI -	'UXTU - Z3U V

Model SAP Code 00011290

29. Atmospheric boiler with rinse pump:

Yes

30. Rinsing arm type:

Rotating two-pronged

31. Rinsing arm material:

Stainless steel

32. Deep drawn tank:

Yes

33. Rack support:

Pressed

34. Tank surface strainers:

stainless steel

35. Drain filter:

ProGressive + Evolution3 - triple filtration captures particles up to 0.8 mm in size, electronically controlled partial discharge before the rinsing phase ensures 0% loss of clean water into the waste

36. Thermostop:

Yes

37. Boiler thermostat adjust:

Yes

38. Rack feed capacity:

24-30-40

39. Detergent and rinse pump system:

ProDose - accurate dosing with a peristaltic pump

40. Energy Saving system:

EnergySaving - Energy saving system due to lowering the boiler temperature

41. Rinse system:

ProRinse - composite arms common for rinsing and washing with geometry for spraying water in thin jets directly against the dishes, the rinsing pump ensures constant pressure

42. Heating system:

HotWash - System of simultaneous operation of the heating element of the bath and the boiler, reducing the time for starting the next cycle

43. Quick heating system:

QuickReady - System for rapid heating of water in the tank

44. Hot water electric valve:

Yes

45. Closing door system:

ProSoft - Reduces noise, dampens the door stop, which could cause damage to dishes

46. Rack size [mm]:

400 x 400

47. Built-in softener:

Yes

48. Display type:

LCD multifunction display

49. USB port:

Yes, for Firmware actualisation

50. Drain pump:

Yes



Technical parameters

Undercounter dishwasher double	le skin softener 40x	240 - 230 V			
Model	SAP Code	00011290			
51. Self-diagnostics: Yes		60. Program ProSpeed: Yes			
52. Wash pump type: two-way - DuoFlow		61. Program ProFessional: Yes			
53. Detergent dispenser: Yes		62. Program ProTemp: Yes			
54. Rinse aid dispenser: Yes		63. Program ProClean: Yes			
55. Water consumption of the was	hing cycle:	64. Program ProDrain: Yes			
56. Washing cycle time [s]: 90-120-150		65. Program ProNew: Yes			
57. Rinse water temperature [°C]	 :	66. Program ProPlates: Yes			
58. Standard equipment for device 2x glass basket, 1x cutlery basket		67. Program ProCold: Yes			

68. Program ProWater:

Yes

tel.: +420 381 582 284 e-mail: rmgastro@rmgastro.com web: www.rmgastro.com

59. Additional information:

The product comes with 1x RM Clean+ 12 kg (00012271)

and 1x RM Rinse+ 10 kg (00012273) for free