



Pot and pan washer double skin with drain pump heat recovery system 55x61 - 400 V

Model SAP Code 00011968



- Display type: LCD multifunction display
- Number of programs: 11
- Number of skin: 2
- Door clear height [mm]: 650
- Rack size [mm]: 560 x 630
- Water consumption of the washing cycle: 3
- Detergent and rinse pump system: ProDose accurate dosing with a peristaltic pump
- Wash pump type: two-way DuoFlow
- Self-cleaning cycle: Yes
- Drain filter: Evolution3 double filtration with electronically controlled partial discharge before the rinsing phase ensures 0% loss of clean water to waste

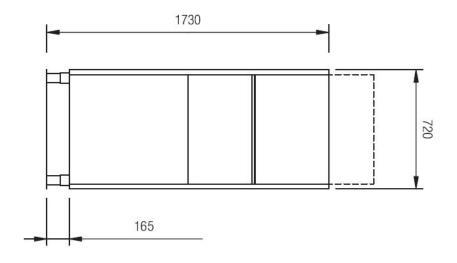
SAP Code	00011968	Power electric [kW]	10.500
Net Width [mm]	782	Loading	400 V / 3N - 50 Hz
Net Depth [mm]	719	Water consumption of the washing cycle	3
Net Height [mm]	1956	Door clear height [mm]	650
Net Weight [kg]	174.00	Rack size [mm]	560 x 630

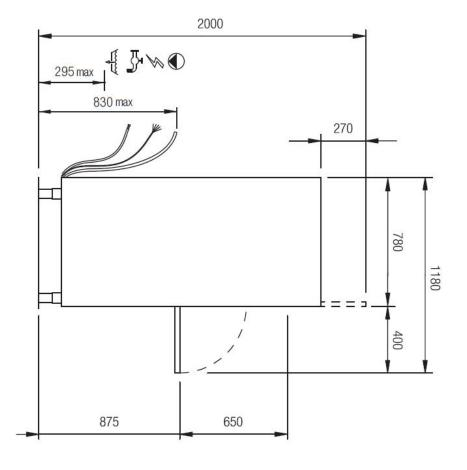


Technical drawing

Pot and pan washer double skin with drain pump heat recovery system 55x61 - 400 V

Model SAP Code 00011968









Pot and pan washer double skin with drain pump heat recovery system 55x61 - 400 V

Model SAP Code 00011968

Stainless steel outer shell construction

round construction with stainless steel, rounded edges, Deep-drawn bathtub

easy cleaning, high hygiene standard, long service life

Stainless steel washing arms

upper and lower arms with stainless steel, separated for washing and rinsing, triple upper arm

easy and safe handling during cleaning; higher user comfort

LED Display

smartScreen, a large color graphic display showing the washing progress

- easy control of the dishwasher operation
- continuous information on the status of the wash cycle
- diagnostics in the event of a fault

Double pump

unique two-way DuoFlow pump

 distributes the water pressure evenly between the upper and lower arms; no noise; allows the use of a weaker pump

Detergent dispensers

two detergent and rinse aid dispensers

 precise chemical dosing by ProDose - precise dosing system for detergent and rinse aid by peristaltic pump setting of values via control panel

Double filter system

the chamber filter and the waste filter together with the ArchiMedes system provide a discharge system with increased water purification efficiency

higher washing efficiency; longer life of the washing bath

Energy saving

energy saving energy saving system due to lowering the temperature of the boiler

cost saving

Protection of fragile dishes

softstart system for gradual start of washing programs to protect fragile dishes

- protects stemmed glasses and other fragile utensils

Double shell construction

stainless steel construction with insulated double jacket

- quiet operation
- energy saving

10 Fast heating performance m

performance management allows the current running of the boiler and basins body

- quick first warm-up of the dishwasher
- smooth operation

_ _ Air break tank

the open system of the boiler rinse, in cooperation with the rinse pump, ensures a constant pressure and temperature of the rinse

 possibility to use in HACCP systems water temperature suitable for sterilization

Possibility of recovery

saving up to 40% of boiler energy improves the comfort environment of the workplace environment without steam

 saving on energy and water costs; environmentally friendly system; safe system; pleasant workplace

Technical parameters



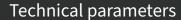
Pot and pan washer double skin with drain pump heat recovery system 55x61 - 400 V				
Model	SAP Code	00011968		
1. SAP Code: 00011968		15. Loading: 400 V / 3N - 50 Hz		
2. Article group: Dishwashers line S		16. Number of programs:		
3. Net Width [mm]: 782		17. Opening of device: Tilting down		
4. Net Depth [mm]: 719		18. Door clear height [mm]: 650		
5. Net Height [mm]: 1956		19. Inlet pressure: 2-4bar		
6. Net Weight [kg]: 174.00		20. Adjustable feet: Yes		
7. Gross Width [mm]: 870		21. Number of skin:		
8. Gross depth [mm]: 890		22. Self-cleaning cycle: Yes		
9. Gross Height [mm]: 2200		23. Number of arms for both rinsing and washing:		
10. Gross Weight [kg]: 183.00		24. Arm connection: Click-clack - easy removal with one hand		
11. Device type: Electric unit		25. Washing arm type: Rotating trident		
12. Control type: Digital		26. Washing arm material: Composite		
13. Material: AISI 304		27. Atmospheric boiler with rinse pump: Yes		

10.500

14. Power electric [kW]:

28. Rinsing arm type:

Rotating trident





Model SAP Code 00011968

29. Rinsing arm material:

Composite

30. Deep drawn tank:

Yes

31. Rack support:

Pressed

32. Tank surface strainers:

stainless steel

33. Drain filter:

Evolution3 - double filtration with electronically controlled partial discharge before the rinsing phase ensures 0% loss of clean water to waste

34. Thermostop:

Yes

35. Boiler thermostat adjust:

Yes

36. Detergent and rinse pump system:

ProDose - accurate dosing with a peristaltic pump

37. Energy Saving system:

EnergySaving - Energy saving system due to lowering the boiler temperature

38. Rinse system:

ProRinse - composite arms common for rinsing and washing with geometry for spraying water in thin jets directly against the dishes, the rinsing pump ensures constant pressure

49. Wash pump type:

two-way - DuoFlow

39. Heating system:

HotWash - System of simultaneous operation of the heating element of the bath and the boiler, reducing the time for starting the next cycle

40. Quick heating system:

QuickReady - System for rapid heating of water in the tank

41. Heat recovery:

1 copper-aluminum battery - saving up to 40% of the energy needed to heat the water in the boiler, at the same time, by absorbing the released steam, it eliminates the need to use a hood

42. Hot water electric valve:

Yes

43. Closing door system:

ProSoft - Reduces noise, dampens the door stop, which could cause damage to dishes

44. Rack size [mm]:

560 x 630

45. Display type:

LCD multifunction display

46. USB port:

Yes, for Firmware actualisation

47. Drain pump:

Yes

48. Self-diagnostics:

Yes

57. Program ProFessional 8:

Yes



Technical parameters

Pot and pan washer double skin with drain pump heat recovery system 55x61 - 400 V				
Model SAP Code	00011968			
50. Detergent dispenser: Yes	58. Program ProFessional 10: Yes			
51. Rinse aid dispenser: Yes	59. Program ProClean: Yes			
52. Water consumption of the washing cycle: 3	60. Program ProDrain: Yes			
53. Additional information: The product comes with 1x RM Clean+ 12 kg (0001227 and 1x RM Rinse+ 10 kg (00012273) for free	61. Program ProEco: 71) Yes			
54. Program ProFessional 2: Yes	62. Program ProLong: Yes			
55. Program ProFessional 4: Yes	63. Program ProActive 5: Yes			
56. Program ProFessional 6:	64. Program ProActive 7:			

Yes

tel.: +420 381 582 284 e-mail: rmgastro@rmgastro.com web: www.rmgastro.com

Yes